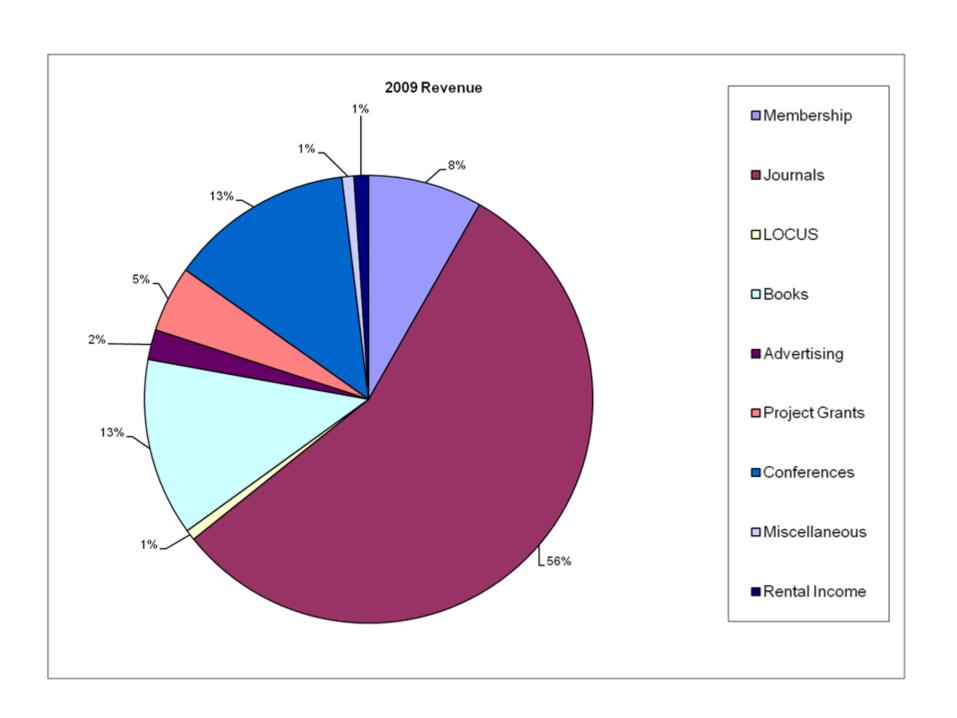
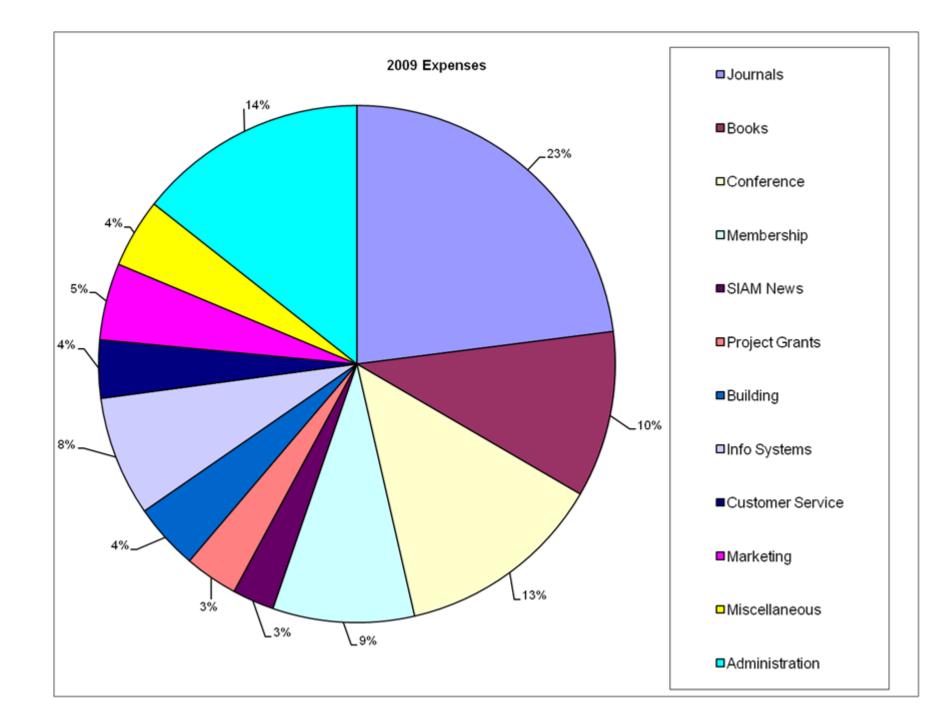
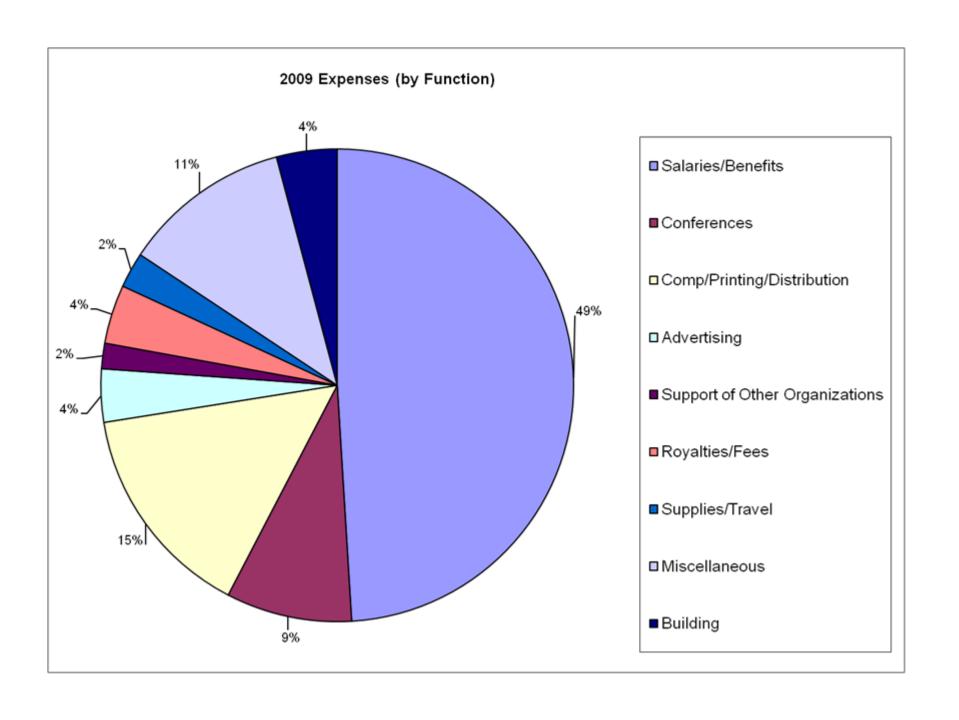
SIAM BUSINESS MEETING "Financial Report"

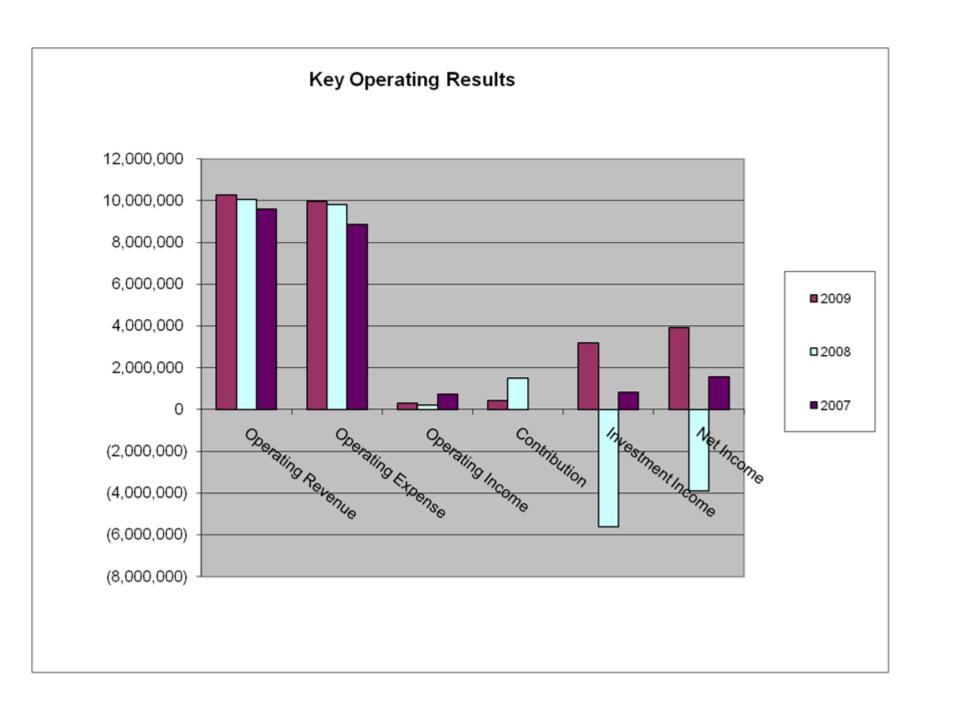
Presented by: Susan A. Palantino

Date: July 13, 2010









SIAM

General Information	2009	2008	2007
# of journals published	14	14	13
# of journal pages published	27,917	21,312	20,301
# of books published	25	22	22
# of regular members	7,019	6,899	6,937
# of post-graduate members	885	819	597
# of student members	5,219	4,640	4,238
# of Activity Group members	11,823	10,424	8,667
# of member journal subscriptions (individual)	743	877	1,169
# of academic members	439	449	449
# of consortia groups	269	258	196
# of corporate members	32	32	29
# of non-mbr journal subscriptions (institutional)	4,336	4,490	4,885
Annual Meeting attendance	858	1,030	n/a

Society for Industrial and Applied Mathematics

Statement of Revenues and Expenses

Years Ended December 31, 2009, 2008 and 2007

	2009	2008	2007
TOTAL REVENUES	10,687,347	11,545,640	9,588,544
EXPENSES			
Program Expenses	6,228,422	5,970,645	5,438,110
Supporting Services	3,168,600	3,175,891	2,812,856
Prize Fund and Related Expenses	69,657	69,025	54,375
Interest on Loan	47,699	57,701	64,189
Facilities Operation and Maintenance	238,449	258,193	203,806
Depreciation and Amortization	204,824	288,136	284,735
Total Expenses	9,957,651	9,819,591	8,858,071
TOTAL REVENUES OVER(UNDER) EXPENSES	729,696	1,726,049	730,473
NON-OPERATING ACTIVITIES			
Earnings and Realized Gains on Investments	356,380	385,824	367,777
Appreciation(Depreciation) in Market Value of Investments	2,825,806	(6,005,897)	473,531
Total Non-Operating Activities	3,182,186	(5,620,073)	841,308
TOTAL REVENUES OVER(UNDER) EXPENSES	3,911,882	(3,894,024)	1,571,781

Society for Industrial and Applied Mathematics

Balance Sheet

December 31, 2009, 2008 and 2007

2009	2008	2007
4,284,036	3,608,724	4,020,816
0	1,500,000	0
1,712,167	1,526,338	1,293,002
339,757	154,222	166,489
527,024	532,133	495,438
16,528,612	11,565,994	16,124,400
23,391,596	18,887,411	22,100,145
1,808,718	1,873,124	1,936,688
25,200,314	20,760,535	24,036,833
1,063,046	971,847	876,956
899,000	899,000	899,000
5,134,539	4,933,836	4,618,203
817,548	753,906	697,600
702,834	566,808	457,289
8,616,967	8,125,397	7,549,048
301,413	265,086	223,709
8,918,380	8,390,483	7,772,757
13,431,040	9,936,683	15,354,203
262,218	259,880	-
2,588,676	2,173,489	909,873
16,281,934	12,370,052	16,264,076
25,200,314	20,760,535	24,036,833
	4,284,036 0 1,712,167 339,757 527,024 16,528,612 23,391,596 1,808,718 25,200,314 1,063,046 899,000 5,134,539 817,548 702,834 8,616,967 301,413 8,918,380 13,431,040 262,218 2,588,676 16,281,934	4,284,036 3,608,724 0 1,500,000 1,712,167 1,526,338 339,757 154,222 527,024 532,133 16,528,612 11,565,994 23,391,596 18,887,411 1,808,718 1,873,124 25,200,314 20,760,535 1,063,046 971,847 899,000 899,000 5,134,539 4,933,836 817,548 753,906 702,834 566,808 8,616,967 8,125,397 301,413 265,086 8,918,380 8,390,483 13,431,040 9,936,683 262,218 259,880 2,588,676 2,173,489 16,281,934 12,370,052